

## **5A,200V Schottky Barrier Rectifier**

#### **Features**

- Low leakage current
- Schottky barrier diode
- Low forward voltage drop
- Very low profile typical height of 1.1 mm
- Moisture sensitivity: level 1, per J-STD-020
- Halogen-free according to IEC 61249-2-21 definition
- High temperature soldering guaranteed: 260 ℃/10 seconds



## **Applications**

For use of fast switching in RF module, lighting, cellular phone, portable device, power supplies and other consumer applications.

Maximum Ratings & Electrical Characteristics(TA=25°C unless otherwise noted)				
Parameter	Symbol	SGC05CS	Unit	
Maximum repetitive peak reverse voltage	VRRM	200	V	
Maximum RMS voltage	V <sub>RMS</sub>	140	V	
Maximum DC blocking voltage	V <sub>DC</sub>	200	V	
Maximum average forward rectified current	I <sub>F(AV)</sub>	5	Α	
Peak forward surge current,8.3ms single half sine-wave superimposed on rated load per diode	I <sub>FSM</sub>	150	A	
Operating junction temperature range	TJ	-55 to +150	ů	
Storage temperature range	Tstg	-55 to +150	°C	

Thermal-Mechanical Specifications (TA=25°C unless otherwise noted)				
Parameter	Symbol	Тур	Unit	
Thermal Resistance, Junction to Ambient	R <sub>θ</sub> JA	40	°C /W	
Thermal Resistance, Junction to Case	Rejc	15	°C /W	
Thermal Resistance, Junction to Lead	Rejl	7	°C /W	



# SGC05CS GOOD-ARK Electronics

Electrical Specifications(TA=25°C unless otherwise noted)						
Parameter	Symbol	Test Conditions		Тур	Max	Unit
Forward drop voltage	VF	I <sub>F</sub> =1A	- T <sub>A</sub> =25℃	0.71	0.75	. V
		I <sub>F</sub> =5A		0.84	0.90	
		I <sub>F</sub> =1A	T <sub>A</sub> =125℃	0.55	0.60	
		I <sub>F</sub> =5A		0.70	0.75	
Reverse leakage current @V <sub>R</sub>	I <sub>R</sub>	TJ =25°C		-	0.2	mA
		T」=125°C		-	10	
Typical junction capacitance	С	4.0V 1 MHZ		110		pF

#### Note:

1. Mounted on copper pad area of 30 x 30mm to each terminal.





### **Ratings and Characteristics Curves**

(TA = 25°C unless otherwise noted)

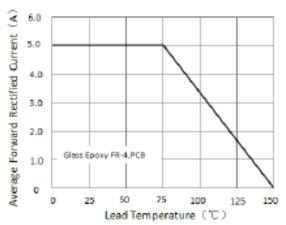


Figure 1.Forward Current Derating Curve

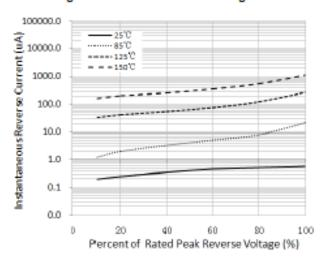


Figure 3. Typical Reverse Characteristics

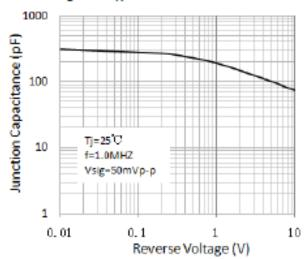


Figure 5. Typical Junction Capacitance

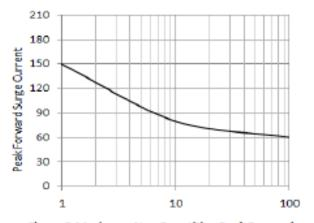


Figure 2.Maximum Non-Repetitive Peak Forward Surge Current

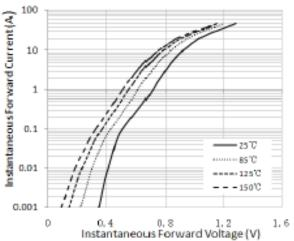


Figure 4. Typical Instantaneous Forward Characteristics

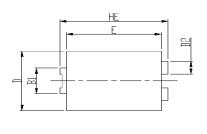




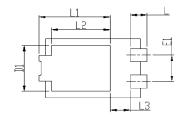
## **Package Outline Dimensions**

in inches (millimeters)

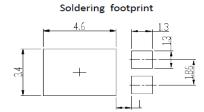
## **eSGC (TO-277B)**







DIM	Unit:	mm	Unit: inch	
	MIN	MAX	MIN	MAX
HE	6.4	6.6	0.252	0.260
E	5.6	5.8	0.220	0.228
D	4.1	4.3	0.161	0.169
B1	1.7	1.9	0.067	0.075
B2	8.0	1	0.031	0.039
Α	1.05	1.2	0.041	0.047
С	0.3	0.4	0.012	0.016
L	0.85	1.1	0.033	0.043
L1	4.2	4.4	0.165	0.173
L2	3.52 Typ.		0.139 Typ.	
L3	1.1	1.4	0.043	0.055
D1	3	3.3	0.118	0.130
E1	1.86 Typ.		0.073	З Тур.



## **Revision History**

Document Version	Date of release	Description of changes
Rev.A	2021.06.01	Released Datasheet
Rev.B	2023.10.11	Modify document format
Rev.C	2023.12.29	Modify package name



#### GOOD-ARK Electronics

#### **Disclaimers**

These materials are intended as a reference to assist our customers in the selection of the Suzhou Good-Ark product best suited to the customer's application; they do not convey any license under any intellectual property rights, or any other rights, belonging to Suzhou Good-Ark Electronics Co., Ltd.or a third party.

Suzhou Good-Ark Electronics Co., Ltd. assumes no responsibility for any damage, or infringement of any third-party's rights, originating in the use of any product data, diagrams, charts, programs, algorithms, or circuit application examples contained in these materials.

All information contained in these materials, including product data, diagrams, charts, programs and algorithms represents information on products at the time of publication of these materials, and are subject to change by Suzhou Good-Ark Electronics Co., Ltd. without notice due to product improvements or other reasons. It is therefore recommended that customers contact Suzhou Good-Ark Electronics Co., Ltd. or an authorized Suzhou Good-Ark Electronics Co., Ltd. for the latest product information before purchasing a product listed herein. The information described here may contain technical inaccuracies or typographical errors. Suzhou Good-Ark Electronics Co., Ltd. assumes no responsibility for any damage, liability, or other loss rising from these inaccuracies or errors. Please also pay attention to information published by Suzhou Good-Ark Electronics Co., Ltd. by various means, including our website home page. (http://www.goodark.com)

When using any or all of the information contained in these materials, including product data, diagrams, charts, programs, and algorithms, Please be sure to evaluate all information as a total system before making a final decision on the applicability of the information and products. Suzhou Good-Ark Electronics Co., Ltd. assumes no responsibility for any damage, liability or other loss resulting from the information contained herein.

The prior written approval of Suzhou Good-Ark Electronics Co., Ltd. is necessary to reprint or reproduce in whole or in part these materials.

Please contact Suzhou Good-Ark Electronics Co., Ltd. or an authorized distributor for further details on these materials or the products contained herein.