

# SOD- 323 Plastic-Encapsulate Schottky Barrier Diode

### **Features**

• High Current Capability

• Low Forward Voltage Drop

## **Mechanical Data**

SOD-323 Small Outline Plastic PackagePolarity: Color band denotes cathode end

• Epoxy UL: 94V-0

• Mounting Position: Any





Marking:

**SOD-323** 

BAT42WS: S7 BAT43WS: S8

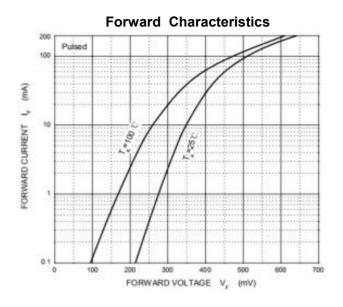
Maximum Ratings & Thermal Characteristics (T <sub>A</sub> =25°C unless otherwise noted)				
Parameters	Symbol	Value	Unit	
Maximum repetitive peak reverse voltage	$V_{RRM}$	30	V	
Maximum RMS voltage	$V_{RMS}$	21	V	
Maximum DC blocking voltage	$V_{DC}$	30	V	
Non-repetitive Peak Forward Current	I <sub>FM</sub>	200	mA	
Repetitive Peak Forward Current @t<1.0s	I <sub>FRM</sub>	500	mA	
Peak forward surge current 8.3 ms single half sine-wave	I <sub>FSM</sub>	4.0	Α	
Power Dissipation	P <sub>D</sub>	200	mW	
Typical thermal resistance	$R_{\theta JA}$	500	°C/W	
Storage temperature range	T <sub>STG</sub>	-55-+150	$^{\circ}\!\mathbb{C}$	
Junction temperature	T <sub>J</sub>	125	$^{\circ}\!\mathbb{C}$	

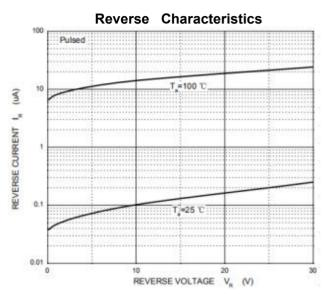
Electrical Characteristics (T <sub>A</sub> =25°C unless otherwise noted)							
Parameter		Symbols	Test Condition	Limits			
				Min	Тур	Max	Unit
Maximum reverse breakdo	wn voltage	VR	IR=10uA	30			V
Maximum reverse current		lR	VR=25V			0.5	uA
Maximum forward voltage	BAT42WS BAT43WS		IF=200mA			1.0	V
	BAT42WS	VF	IF=10mA			0.40	
	DA142W3 V		IF=50mA			0.65	
	BAT43WS		IF=2.0mA	0.26		0.33	
			IF=15mA			0.45	
Type junction capacitance		Cj	VR=1.0V, f=1MHZ			10	pF
Reverse recovery time		T <sub>RR</sub>	IF=IR=10mA Irr=0.1xIR,RL=100 Ω			5	nS

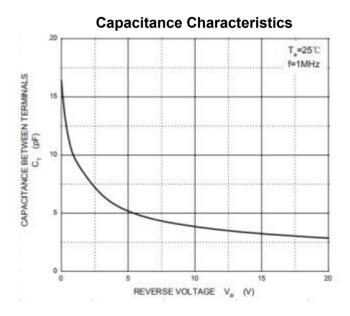


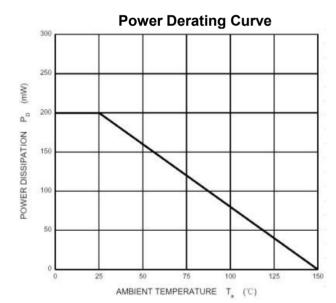
## **Ratings and Characteristics Curves**

(TA = 25°C unless otherwise noted)



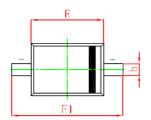


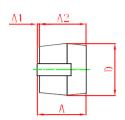


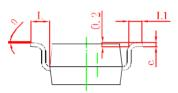




# Package Outline Dimensions in inches (millimeters)







Symbol	Min.(mm)	Max.(mm)	
Α		1.000	
<b>A</b> 1	0.000	0.100	
A2	0.800	0.900	
b	0.250	0.350	
С	0.080	0.150	
D	1.200	1.400	
E	1.600	1.800	
E1	2.500	2.700	
L	0.475REF		
L1	0.250	0.400	
θ	00	80	

## **Revision History**

Document Version	Date of release	Description of changes
Rev.A	2014.09.23	First issue



## **BAT42WS-BAT43WS**

GOOD-ARKElectronics

#### **Disclaimers**

These materials are intended as a reference to assist our customers in the selection of the Suzhou Good-Ark product best suited to the customer's application; they do not convey any license under any intellectual property rights, or any other rights, belonging to Suzhou Good-Ark Electronics Co., Ltd.or a third party.

Suzhou Good-Ark Electronics Co., Ltd. assumes no responsibility for any damage, or infringement of any third-party's rights, originating in the use of any product data, diagrams, charts, programs, algorithms, or circuit application examples contained in these materials.

All information contained in these materials, including product data, diagrams, charts, programs and algorithms represents information on products at the time of publication of these materials, and are subject to change by Suzhou Good-Ark Electronics Co., Ltd. without notice due to product improvements or other reasons. It is therefore recommended that customers contact Suzhou Good-Ark Electronics Co., Ltd. or an authorized Suzhou Good-Ark Electronics Co., Ltd. for the latest product information before purchasing a product listed herein. The information described here may contain technical inaccuracies or typographical errors. Suzhou Good-Ark Electronics Co., Ltd. assumes no responsibility for any damage, liability, or other loss rising from these inaccuracies or errors. Please also pay attention to information published by Suzhou Good-Ark Electronics Co., Ltd. by various means, including our website home page. (http://www.goodark.com)

When using any or all of the information contained in these materials, including product data, diagrams, charts, programs, and algorithms, Please be sure to evaluate all information as a total system before making a final decision on the applicability of the information and products. Suzhou Good-Ark Electronics Co., Ltd. assumes no responsibility for any damage, liability or other loss resulting from the information contained herein.

The prior written approval of Suzhou Good-Ark Electronics Co., Ltd. is necessary to reprint or reproduce in whole or in part these materials.

Please contact Suzhou Good-Ark Electronics Co., Ltd. or an authorized distributor for further details on these materials or the products contained herein.